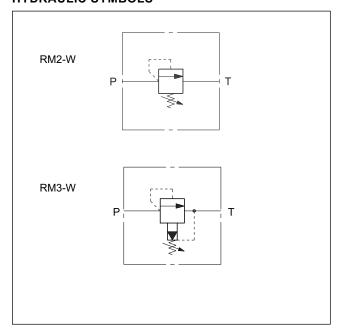


# **HYDRAULIC SYMBOLS**



# RM\*-W PRESSURE CONTROL VALVES

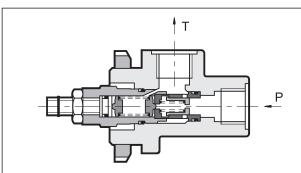
RM2-W SERIES 31 RM3-W SERIES 30

# THREADED PORTS

**p** max **350** bar

**Q** max (see table of performances)

### **OPERATING PRINCIPLE**



- The RM\*-W valves are pressure control valves with threaded ports for panel mounting with a ring-nut fastening.
- They are available in two different sizes: RM2-W direct operated for flows up to 50 l/min; RM3-W pilot operated for flows up to 75 l/min.
- They are normally supplied with a countersunk hex adjustment screw, a locking nut and a maximum adjustment fastener.

# PERFORMANCES (measured with mineral oil of viscosity 36 cSt at 50°C)

		RM2-W	RM3-W
Maximum operating pressure	bar	350	
Minimum controlled pressure	see diagram		
Maximum flow rate	l/min	50	75
Ambient temperature range	°C	-20 / +50	
Fluid temperature range	°C	-20 / +80	
Fluid viscosity range	cSt	10 ÷ 400	
Fluid contamination degree	according to ISO 4406:1999 class 20/18/15		
Recommended viscosity	cSt	25	
Mass	kg	0,9	

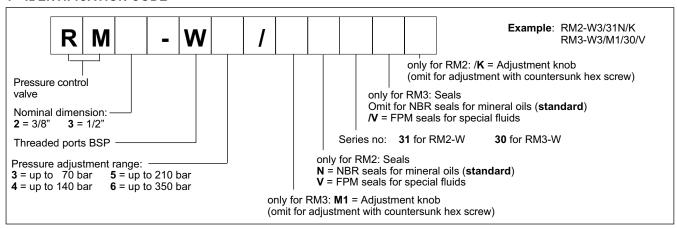
21 120/111 ED 1/2

RM3-W

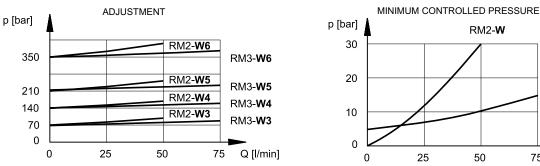
Q [l/min]



#### 1 - IDENTIFICATION CODE



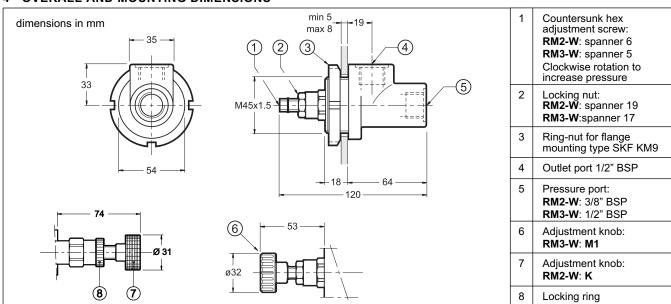
# 2 - CHARACTERISTIC CURVES (values obtained with viscosity of 36 cSt at 50°C)



# 3 - HYDRAULIC FLUIDS

Use mineral oil-based hydraulic fluids HL or HM type, according to ISO 6743-4. For these fluids, use NBR seals (code N). For fluids HFDR type (phosphate esters) use FPM seals (code V). For the use of other kinds of fluid such as HFA, HFB, HFC, please consult our technical department. Using fluids at temperatures higher than 80 °C causes a faster degradation of the fluid and of the seals characteristics. The fluid must be preserved in its physical and chemical characteristics.

# 4 - OVERALL AND MOUNTING DIMENSIONS





#### DUPLOMATIC OLEODINAMICA S.p.A.

20015 PARABIAGO (MI) • Via M. Re Depaolini 24

Tel. +39 0331.895.111

Fax +39 0331.895.339

www.duplomatic.com • e-mail: sales.exp@duplomatic.com